15

18

20

"My lab has been using the Cool Solutions device for over ten years, and it has been a fantastic unit for characterizing the properties of thermosensitive TRP channels, both native and cloned. Its Peltier cooling and heating provide accurate and quiet thermal stimuli in our electrophysiology and imaging experiments, with superior range, speed, and reliability."

#### Dr. David Julius

Department of Physiology University of California, San Francisco

# Your thermoTRP channels won't know what hit them.



## **Cool Solutions CS-1 Peltier Thermal Stimulus Delivery System**



The main controller is ready for 19" rack mounting (size 2U).

483mm w x 90mm h x 395mm deep

19" w x 3.5" tall x 15.5" deep

6.5 kg = 14 lbs.



Three externally amplified temperature sensors including an optically isolated bath sensor, for virtually noise-free operation

- Heat from 20 to 50°C in 3 seconds, then cool to 2°C in just a few more seconds all controlled by your electrophysiology software
- Display Peltier, heatsink or bath temperature
- Set the desired temperature from the front panel or from your computer:
   The CS-1 can generate any desired timecourse of temperature change, by simply converting a voltage from your interface into a temperature
- Optically isolated bath sensor for low noise
- Suitable for single channel (no detectable noise added), whole cell patch clamping, or fluorescent ion imaging of groups of cells
- Optional water cooling for low-temperature work
- Two output BNCs to monitor and record two temperatures externally (e.g. Peltier and bath)
- All components included five minute setup
- Tried and tested design, used in major thermoTRP labs for over a decade (see list of publications)

## **Peltier heating/cooling element**



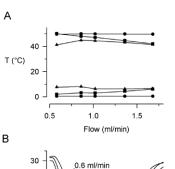


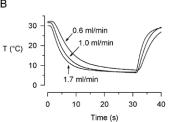
12V batteries and charger included for noise-free heating and cooling

This temperature controller is for superfusing small areas (e.g. groups of cells) in a recording bath, at a precisely controlled and rapidly adjustable local temperature. The system has been especially developed for patch clamp experiments in order to apply thermal stimuli without introducing noise or interference. It is also very suitable for intracellular ion imaging in cultured cells or tissue slices, oocyte recording, intracellular microelectrode recording or extracellular (e.g. brain slice) recording.



Special 0.1°C error thermocouple for exceptional accuracy



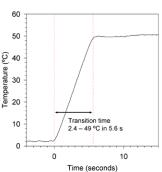


Effect of flow rate on the static temperature and on the rate of temperature change.

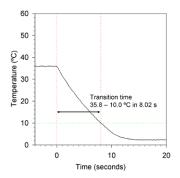
- (A) Static temperature at the Peltier element (circles), in the solution leaving the Peltier element (squares), and at the cell (triangles) at flow rates between 0.6 and 1.7 ml/min. Command temperatures were 50  $^{\circ}$ C and 0  $^{\circ}$ C, and feedback was from the Peltier element.
- (B) Temperature at the cell during step temperature commands at flow rates of 0.6, 1.0 and 1.7 ml/min. The initial temperature at the heating/cooling chamber was 32  $^{\circ}\text{C}$  and the command temperature was stepped to 0  $^{\circ}\text{C}$  for 30 s, then back to 32  $^{\circ}\text{C}$ .

Reid, et al, J Neuroscience Methods, 2001

#### Transition from 2°C to 50°C



#### Transition from 36°C to 2°C



## **Ordering Information**

Part No.	Cool Solutions
CO-CS-1	Heat/Cooled Temperature Control System CS-1 controller, peltier, cables, two batteries, special 0.1 °C thermocouple, battery charger, etc.

U.S./Canada prices shown. International prices add 5%. Email or visit web store for latest prices. Manipulator not included.

